Report Date: 19 May 2021 Measurement Date: Mon, 2020 Mar 9 23:28 Clinician Name: John Terry



FIRST NAME	LAST NAME	DOB	SEX	MRN
Jane	Doe	01 Nov 1968	Female	0000

## HF-Dex®Analysis for Heart Failure

HF-Dex (%)						- 51% HF-Dex - BASELINE
				46.7		
Current	46.7			1		
Change from Previous	1.5			P		
Baseline	46.7	38.0%	41.5%	46.4%	51.0%	60.0%
Change from Baseline	0.0					

The HF-Dex scale is a tool to assist in monitoring fluid status in patients with heart failure who have fluid management problems, and should be used in conjunction with other clinical data. HF-Dex values in the light blue reference range are consistent with normal fluid volumes, based on data collected from generally healthy individuals with normal fluid levels. Values in the medium blue and dark blue reference range may indicate increasing levels of extracellular fluid and may require additional clinical investigation. Values in the gray range require additional investigation.

Total Body Water (TBW)	LITERS	% WEIGHT	
Current	27.4	47.9	
Change from Previous	-0.9	-0.9	
Baseline	28.2	48.2	
Change from Baseline	-0.8	-0.3	

Intracellular Fluid (ICF)	LITERS	% <b>TBW</b>
Current	14.6	53.3
Change from Previous	-0.9	-1.5
Baseline	15.0	53.3
Change from Baseline	-0.4	0.0

Extracellular Fluid (ECF)	LITERS	% <b>TBW</b>	
Current	12.8	46.7	
Change from Previous	0.0	1.5	
Baseline	13.2	46.7	
Change from Baseline	-0.4	0.0	

Weight	kg	
Current	57.2	
Change from Previous	-0.9	
Baseline	58.5	
Change from Baseline	-1.3	

www.impedimed.com

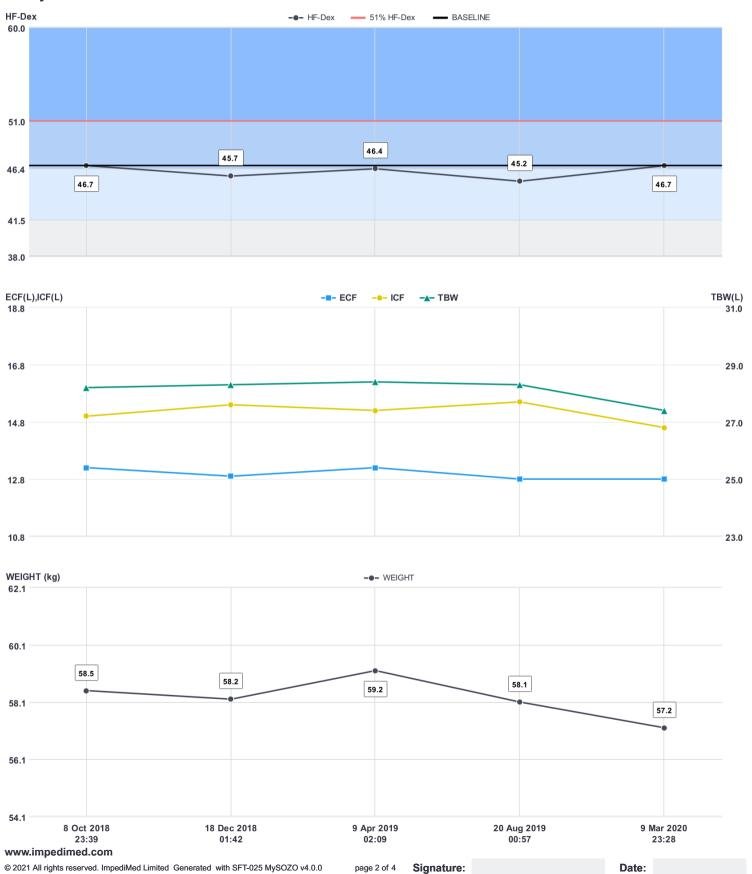
Report Date: 19 May 2021 Measurement Date: Mon, 2020 Mar 9 23:28 Clinician Name: John Terry



FIRST NAME	LAST NAME	DOB	SEX	MRN
Jane	Doe	01 Nov 1968	Female	0000

## HF-Dex®Analysis for Heart Failure

### **History - HF-Dex**



© 2021 All rights reserved. ImpediMed Limited Generated with SFT-025 MySOZO v4.0.0 page 2 of 4 PM-526-WW Rev A

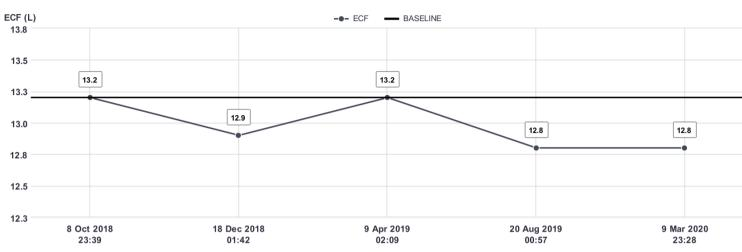
Report Date: 19 May 2021 Measurement Date: Mon, 2020 Mar 9 23:28 Clinician Name: John Terry



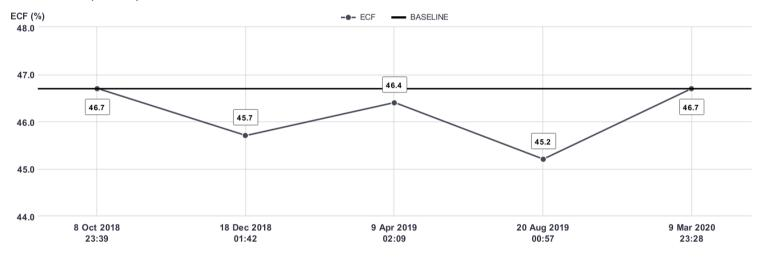
FIRST NAME	LAST NAME	DOB	SEX	MRN
Jane	Doe	01 Nov 1968	Female	0000

# HF-Dex®Analysis for Heart Failure

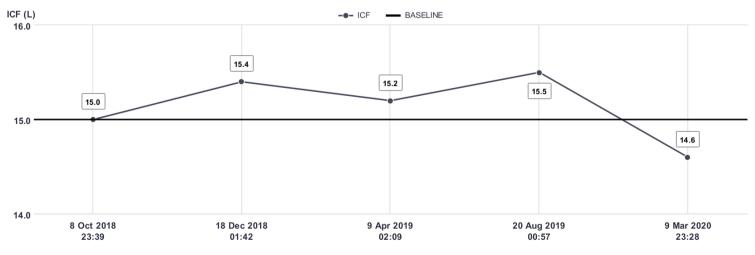




### HF-Dex - ECF (% TBW)



**HF-Dex - ICF** 



#### www.impedimed.com

© 2021 All rights reserved. ImpediMed Limited Generated with SFT-025 MySOZO v4.0.0 page 3 of 4 Signature: PM-526-WW Rev A

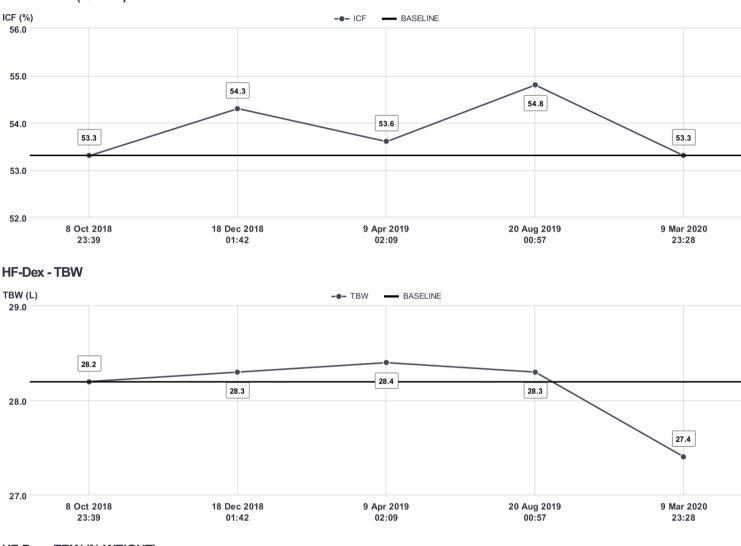
Report Date: 19 May 2021 Measurement Date: Mon, 2020 Mar 9 23:28 Clinician Name: John Terry



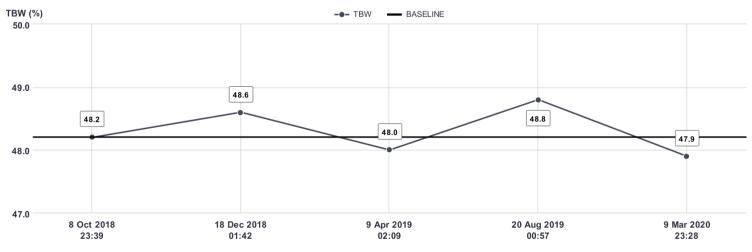
FIRST NAME	LAST NAME	DOB	SEX	MRN
Jane	Doe	01 Nov 1968	Female	0000

## HF-Dex®Analysis for Heart Failure

### HF-Dex - ICF (% TBW)



## HF-Dex - TBW (% WEIGHT)



#### www.impedimed.com